COMMERCIAL SPACE @ 6109 DE SOTO AVENUE, WARNER CENTER



BE A PART
OF
WHAT'S NEW

THE Q DE SOTO OFFERS A SPECIAL LEASING OPPORTUNITY FROM ±4,000 SF T0±25,000 SF

TOURS: CALL TO SCHEDULE APPOINTMENT

SCOTT ROMICK 818.933.0305 sromick@lee-re.com DRE# 01323527 JAY RUBIN 818.223.4385 jrubin@lee-re.com DRE# 01320005



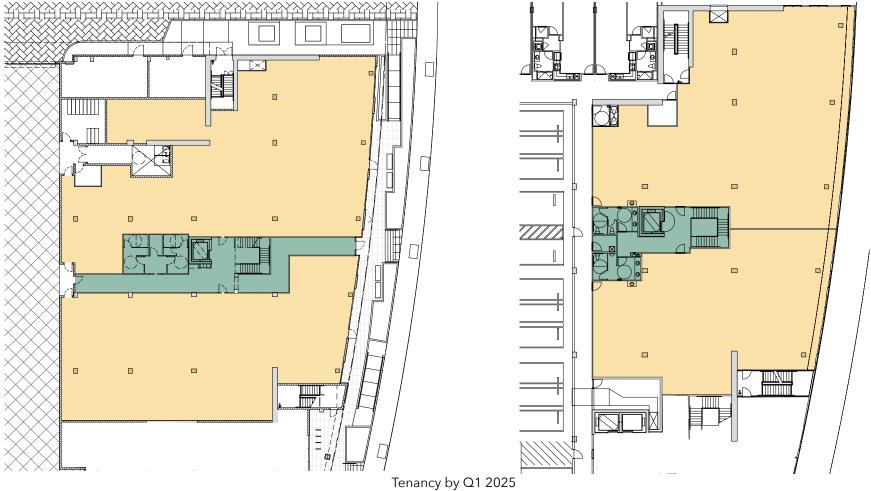


1ST FLOOR: 14,316 SF

Divisible to 6,479 SF & 9,837 SF

2ND FLOOR: 10,237 SF

Divisible to 4,287 SF & 5,950 SF



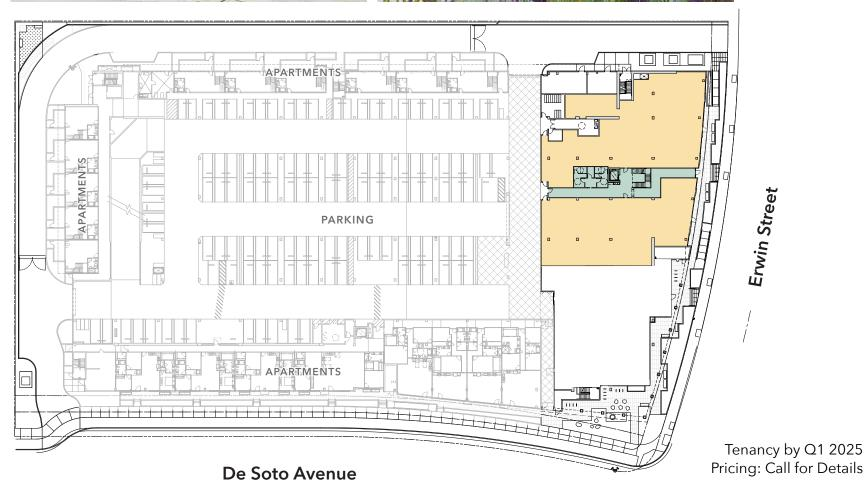
Pricing: Call for Details





































Daytime Employment	2 mile rdius	
	72,344 Employees/ 9,884 Businesses	

Population	1 Mile	2Mile	3 Mile
2028 Projection	33,392	1008,776	208,191
2023 Estimate	31,841	108,570	210,607
Median Age	39.30%	39.60%	40.30%
Average Age	39.00%	39.50%	40.00%

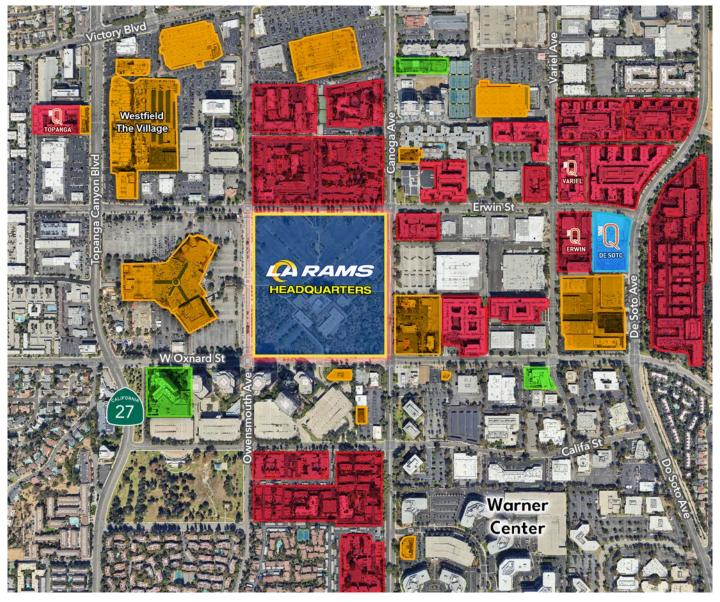
Households			
2028 Projection	15,528	41,702	73,411
2023 Estimate	14,755	41,416	74,147
2010 Census	9,097	35,377	69,820
Growth 2023 - 2028	5.24%	0.69%	-0.99%

Radius	1 Mile	2Mile	3 Mile
2023 Households by HH Income	14,755	41,416	74,148
<\$50,000	5,045 34.19%	13,360 32.25%	21,816 29.42%
\$50,000 - \$100,000	2,166 14.68%	5,579 13.47%	9,636 13.00%
\$125,000 - \$150,000	1,512 10.25%	3,482 8.41%	5,993 8.08%
\$200,000+	1,337 9.06%	4,081 9.85%	8,060 10.87%
2023 Avg Household Income	1,154 7.82%	4,491 10.84%	9,919 13.38%
2023 Med Household Income	\$94,567	\$103,059	\$111,531
Manufacturing	\$75,467	\$79,078	\$86,086

Daily Traffic Count 2022	1 Mile	
De Soto	38,903 MPSI	
Erwin St.	6,455 MPSI	







LEGEND

